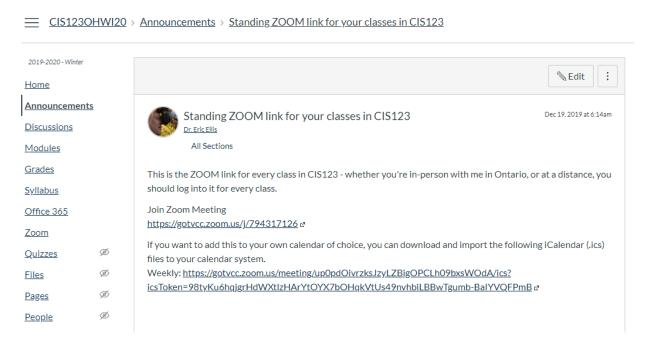
How to access Zoom - Students

Most instructors will make a link available to all students through Canvas. They should tell you where to find this link.

Some will make it an announcement:



Some might make a link or button available on the front page of the course:



Or it might be somewhere else, maybe emailed to the class. This will probably change from instructor to instructor.

In order to access the Zoom meeting, click on the link provided. Then click *Open Zoom Meetings* from the pop up that will happen

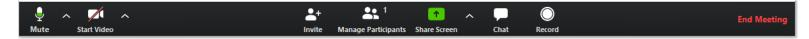
1	Open Zoom Meetings?	
	https://gotvcc.zoom.us wants to open this application.	
	Open Zoom Meetings Cancel	

You may be asked if you want to join using computer audio or telephone. <u>Use the choice that is best</u> <u>for you.</u> Most computers have a microphone and speakers built in, so choosing computer audio should be fine.

Zoom		_	\times	
	Talking: Kat Sillonis			
				ing
Meeting Topic:	My Meeting			
Host:	Kat Sillonis			
Password:	458140			
Invitation URL:	https://gotvcc.zoom.us/j/335769040?pwd=ajQ2QXFsalJzcUJ			
	Copy URL			
Participant ID:	10			
Join Audio Computer Audio Connected	Share Screen Invite Others			

Then you will be in your meeting!

You will have several options on the black bar that on the bottom of that screen. It is recommended that you mute yourself by clicking on the microphone icon. You can also turn your video on or off by clicking the camera icon.



Before all of this, you may want to login to Zoom.

Go to gotvcc.zoom.us



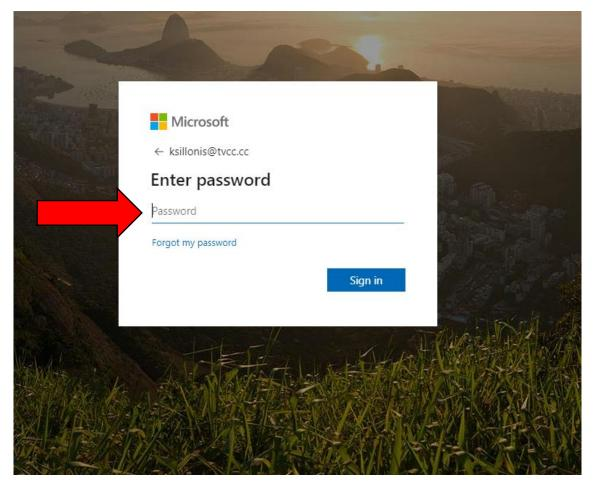
Zoom is TVCC's video and web conferencing tool. This easy to use platform for web conferencing has messaging, screen sharing, audio, recording and group collaboration features. Meetings can be between 2 or 200 people, and accessed from any computer, laptop, tablet or phone. Any TVCC user with an account can host a meeting in Zoom. Students can participate in meetings without establishing an account.

TREASURE VALLEY

Use your TVCC email address as your username

	Microsoft	
THE REAL PROPERTY.	Sign in	
	someone@example.com	A line and
	Can't access your account?	Constant State
	Sign-in options	
-	Back Next	
		LINK TH
	the has	A CHERE HERE

Use your TVCC password



Now you are signed in and taken to a home page.

	CING CONTACT SALES		SCHEDULE A MEETING	JOIN A MEETING	HOST A MEETING 👻					
Important Notice: Zoom has removed the 40 minute time limit for schools affected by the Coronavirus. The meeting limit on your free Basic account has temporarily been lifted.										
Profile Meetings Webinars Recordings		Kat Sillonis Account No. 554809				Edit				
Settings Account Profile Reports	Personal Meeting ID	534-408-7950 https://gothvcc.acom.us/j/5344087950 ∞ Use this ID for instant meetings				Edit				
Attend Live Training	Sign-In Email	killonis@tvc.cc				Edit				
Video Tutorials Knowledge Base	User Type	Basic 🛛								
FORTHOUSE DEP	Capacity	Meeting 300 O								
	Language	English				Edit				

From here you will be able to keep track of your meetings, your account information, and anything else you may need from Zoom.

If you have any additional questions, you can contact the IT Help Desk by submitting a Help Desk Ticket or calling 541-881-5777. Or you can contact Zoom directly by going to <u>https://support.zoom.us/hc/en-us</u>